

Aerial Work Platforms

AWP™ Super Series™

Specifications

Model	AW	P-20S	AW	P-25S	AWP-30S	
Measurements	Metric	US	Metric	US	Metric	US
Working height*	8.12 m	26 ft 1 in	9.57 m	30 ft 10 in	11 m	35 ft 6 in
Platform height	6.12 m	20 ft 1 in	7.57 m	24 ft 10 in	9 m	29 ft 6 in
A Height - stowed (Standard)	1.98 m	6 ft 6 in	1.98 m	6 ft 6 in	1.98 m	6 ft 6 in
tilted back** (Standard)	-	-	-	-	-	-
▲ Length - stowed (Standard)	1.24 m	4 ft 1 in	1.31 m	4 ft 3.5 in	1.35 m	14 ft 5 in
★ tilted back**	-	-	-	-	-	-
▲ Width (Standard)	0.74 m	2 ft 5 in	0.74 m	2 ft 5 in	0.74 m	2 ft 5 in
Productivity Lift capacity	159 kg	350 lbs	159 kg	350 lbs	159 kg	350 lbs
Outrigger footprint (I/w) (Standard)		5 ft 1 in x 4 ft 5 in	1.75 x 1.55 m	5 ft 9 in x 5 ft 1 in	1.93 x 1.73 m	6 ft 4 in x 5 ft 8 in
Corner access*** (Standard)	0.38 m	1 ft 3 in	0.48 m	1 ft 7 in	0.56 m	1 ft 10 in
Mall access front/side (Standard) Platform Dimensions: (I/w/h)	0.15 x 0.33 m	6 in x 1 ft 1 in	0.18 x 0.43 m	7 in x 1 ft 5 in	0.20 x 0.53 m	8 in x 1 ft 9 in
Standard 0.6	69 x 0.66 x 1.14 m	27 x 26 x 44.75 in	0.69 x 0.66 x 1.14 m	27 x 26 x 44.75 in	0.69 x 0.66 x 1.14 m	27 x 26 x 44.75 in
Power						
Power source - AC or DC models 12 V DC / 240		240/50 Hz AC	12 V DC / 240/50 Hz AC		12 V DC / 240/50 Hz AC	
Weight***						

677 lbs

766 lbs

Standards Compliance

AC models (Standard)

DC models (Standard)

ANSI A92.3, CSA B354.1, CE Compliance, AS 1418.10

727 lbs

817 lbs

330 kg

371 kg

Model	AWP-36S		AWP-40S	
Measurements	Metric	US	Metric	US
Working height*	13.10 m	42 ft 5 in	14.29 m	46 ft 4 in
Platform height	11.10 m	36 ft 5 in	12.29 m	40 ft 4 in
A Height - stowed (Standard)	2.78 m	9 ft 1.5 in	2.78 m	9 ft 1.5 in
tilted back** (Standard)	1.92 m	6 ft 3.5 in	1.98 m	6 ft 6 in
Length - stowed (Standard)	1.40 m	4 ft 7 in	1.42 m	4 ft 8 in
tilted back**	2.97 m	9 ft 9 in	2.97 m	9 ft 9 in
▲ Width (Standard)	0.74 m	2 ft 5 in	0.74 m	2 ft 5 in
Productivity				
Lift capacity	159 ka	350 lbs	136 ka	300 lbs

307 kg

347 kg

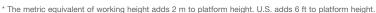
Troductivity				
Lift capacity	159 kg	350 lbs	136 kg	300 lbs
▲ Outrigger footprint (I/w) (Stand	lard) 2.12 x 1.91 m	6 ft 11 in x 6 ft 3 in	2.26 x 2.06 m	7 ft 5 in x 6 ft 9 in
♠ Corner access*** (Standard)	0.74 m	2 ft 5 in	0.79 m	2 ft 7 in
▲ Mall access front/side (Standa	rd) 0.36 x 0.64 m	1 ft 2 in x 2 ft 1 in	0.38 x 0.71 m	1 ft 3 in x 2 ft 4 in
Platform Dimensions: (I/w/h)				
Standard	0.69 x 0.66 x 1.14 m	27 x 26 x 44.75 in	0.69 x 0.66 x 1.14 m	27 x 26 x 44.75 in



Power source - AC or DC models	12 V DC / 240/	/50 Hz AC	12 V DC / 240/	50 Hz AC
Weight***				
AC models (Standard)	461 kg	1,017 lbs	472 kg	1,040 lbs
DC models (Standard)	502 kg	1,107 lbs	513 kg	1,130 lbs

Standards Compliance

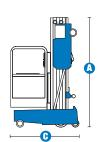
ANSI A92.3, CSA B354.1, CE Compliance, AS 1418.10



^{*} The metric equivalent of working height adds 2 m to platform height. U.S. adds 6 ft to platform height.

*** Tilt back height with standard platform. For tilt back height with other platforms, please contact your sales representative.

**** Corner of platform top rail to corner of wall with ability to rotate leveling jack handle.

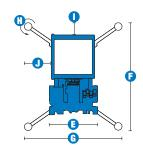


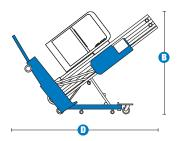
777 lbs

867 lbs

352 kg

393 kg







Aerial Work Platforms

AWP™ Super Series™

Features

Standard Features

Measurements

AWP™-20S

- 8.12 m (26 ft 1 in) working height
- 6.12 m (20 ft 1 in) platform height
- 0.74 m (2 ft 5 in) standard base width
- Up to 159 kg (350 lbs) lift capacity

AWP™-25S

- 9.57 m (30 ft 10 in) working height
- 7.57 m (24 ft 10 in) platform height
- 0.74 m (2 ft 5 in) standard base width
- Up to 159 kg (350 lbs) lift capacity

AWP™-30S

- 11.02 m (35 ft 6 in) working height
- 9.02 m (29 ft 6 in) platform height
- 0.74 m (2 ft 5 in) standard base width
- Up to 159 kg (350 lbs) lift capacity

AWP™-36S

- 13.10 m (42 ft 5 in) working height
- 11.10 m (36 ft 5 in) platform height
- 0.74 m (2 ft 5 in) standard base width
- Up to 159 kg (350 lbs) lift capacity

AWP™-40S

- 14.29 m (46 ft 4 in) working height
- 12.29 m (40 ft 4 in) platform height
- 0.74 m (2 ft 5 in) standard base width
- Up to 136 kg (300 lbs) lift capacity

Productivity

- Standard base
- Sliding mid-rail standard platform
- Auxiliary platform lowering
- Most rigid mast in the industry
- Rocker base system for manoeuvreability
- Tilt back frame (standard on AWP-36, -40)
- Easily rolls through standard doorways
- Dual activated up/down switch
- Small outrigger footprints
- Outrigger storage sockets
- Easy loading in utes
- Tie down attachment points
- Overhead crane attachment point
- Wide forklift pockets
- Rear access forklift pocket
- LED lights confirm proper set-up
- Operational warning light and descent alarm package

Power

- AC power 240 V / 500 Hz
- DC power 12V battery with worldwide automatic "smart" charging system

Options & Accessories

Productivity

- Gated standard platform
- Tool tray
- Fluorescent tube caddy
- Platform locating laser light
- AC power to platform

Power Option

 Air motor power 1.1 kW (1.5 hp) (AWP-30 only)



| Genie United States | Distributed By:

Genie Australia - Toll free number 1800 788 633

Brisbane HEAD OFFICE	Sydney	Melbourne	Adelaide	Perth	18340 NE 76th Street P.O. Box 97030
3 Kimberley Street	74 Glendenning Road	374 Hammond Road	16-18 Nixon Road	126 Sheffield Road	Redmond, Washington
Darra QLD 4076	Glendenning NSW 2761	Dandenong VIC 3175	Wingfield SA 5013	Welshpool WA 6106	98073-9730

Effective Date: february, 2014. Product specifications and prices are subject to change without notice or obligation. The photographs and/or drawings in this document are for illustrative purposes only. Refer to the appropriate Operator's Manual for instructions on the proper use of this equipment. Failure to follow the appropriate Operator's Manual when using our equipment or to otherwise act irresponsibly may result in serious injury or death. The only warranty applicable to our equipment is the standard written warranty applicable to the particular product and sale and wake no other warranty, express or implied. Products and services listed may be trademarks, service marks or trade names of Terex Corporation and/or their subsidiaries in the USA and many other countries. Genie is a registered trademark of Terex South Dakota, Inc. © 2013 Terex Corporation.

AWPS 141208 www.genielift.com.au